# **MILLENNIUM**





## **MILLENNIUM**



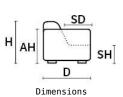








## **MILLENNIUM**



**D** 110 | **MD** 157 | **H** 85 | **AH** 56 | **SH** 44 | **SD** 57 | **MSD** 94 | **MH** 101

## TECHNICAL DESCRIPTION

THICK STITCH: STRUCTURE: SPRING SYSTEM: SEAT/BACK CUSHIONS: REMOVABILITY:

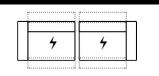
MECHANISMS:

Available as option Hardwood frame for extra strength Reinforced Elastic webbing Ecologic polyurethane foam covered with a layer of dacron wadding

Not possible

Individual seat and headrest power motors for mechanism

USB: BATTERY PACK: BASE OPTION 1: BASE OPTION 2: Available as option Available as option Arm base stainless steel Arm base metal fumè finishing



W 234 V106+V108 3 SEATER MAXI RCL **ELECTRIC HEAD-FOOT** 



W 117 V106 LHF ARMCHAIR MAXI RECLINER **HEAD AND FOOT** V121 LHF ARMCHAIR MAXI ONLY ELECTRIC HEADREST



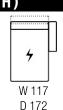
V119 ARMLESS CHAIR MAXI RECLINER **ELECTRIC HEAD AND FOOT** V120 ARMLESS CHAIR MAXI ONLY



V108 RHF ARMCHAIR MAXI RECLINER **HEAD AND FOOT** V122 RHF ARMCHAIR MAXI ONLY ELECTRIC HEADREST

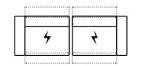


D 172 V506 LHF CHAISE LONGUE MAXI ONLY **ELECTRIC HEADREST** 



V507 RHF CHAISE LONGUE MAXI ONLY ELECTRIC HEADREST

### SMALL SEAT (VERSION OF THE GROUP HAVE THE SAME SEAT WIDTH)



V125+V126 2 SEATER MAXI RCL **ELECTRIC HEAD-FOOT** 



V125 LHF ARMCHAIR MINI RECLINER ELECTRIC HEAD AND FOOT V127 LHF ARMCHAIR MINI ONLY ELECTRIC HEADREST



W 85

ELECTRIC HEADREST

V123 ARMLESS CHAIR MINI RECLINER **ELECTRIC HEAD AND FOOT** V124 ARMLESS CHAIR MINI ONLY ELECTRIC HEADREST



V126 RHF ARMCHAIR MINI RECLINER ELECTRIC HEAD AND FOOT V128 RHF ARMCHAIR MINI ONLY **ELECTRIC HEADREST** 



D 172 V508 LHF CHAISE LONGUE MINI ONLY **ELECTRIC HEADREST** 



D 172 V509 RHF CHAISE LONGUE MINI ONLY ELECTRIC HEADREST

## (CAN BE COMBINED WITH ALL THE VERSION GROUP)



V104 ARMCHAIR RECLINER ELECTRIC **HEAD AND FOOT** V150 ARMCHAIR ONLY ELECTRIC **HEADREST** 



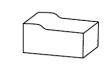
W 114 D 114 H 45 V601 SQUARE OTTOMAN



W 124 D 124 V414 SQUARE CORNER



W 33 MW 51 H 52 V620 CONSOLLE ANGLE



W 52 H 52 V621 CONSOLLE STRAIGHT



V701 TRAY CONSOLLE

### **STANDARD**







W 114 D 114 H 52 V414 CORNER OTTOMAN



FOOT OPTION 1: STAINLESS STEEL FINISHING

FOOT OPTION 2: STAINLESS STEEL FUME' FINISHING



LEATHER COLOR SHADE DIFFERENCES: The model upholstered with some Natural leather such as Maya, Moss, Carees and Sensation, could present in some area differences in color tones of about 5%. Such differences are not to be considered defect but an expression of the natural characteristic of the cowhide. The company reserves the right without prior notice to make technical sheets changes and/or materials for quality product improvement. Leather sofas are a handmade product and according to the leather covering selected there could be a measurement tollerance of about 2 inches (cm 5) on each sku.

REV. **001** DEL **21/10/2020** | Pag. **3** of **4** 

